Walt Whitman Bridge Philadelphia, Pennsylvannia

PROJECT DESCRIPTION: Blasting & Painting Project Approach Spans & Anchor Span




Upper & Lower Level Cable Supported/Metal Deck Platform System & Containment Approach Spans



Main Cable Installation - Approach Spans




Cable Supported/Metal Deck Platform System – Upper Level Anchor Span




Cable Supported/Metal Deck Platform System – Upper & Lower Levels Anchor Span



Lower Cable Supported/Metal Deck Platform & Horizontal Support Beam Assembly End Connection w/Beam Tie Back Assemblies Anchor Span



Horizontal Support Beam Assembly End Connection Tie Back Assemblies Anchor Span




Upper Main Cable End Connections Wrapped Around Pier & Tie Back Assemblies



Lower Cable Supported/Metal Deck Platform Tie Ups Supported From Lateral Bracing Anchor Span



Lower Cable Supported/Metal Deck Platform & Horizontal Support Beam Assembly End Connection - Anchor Span



Anchor Plate End Connection Assembly Installation Anchor Span